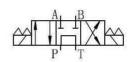


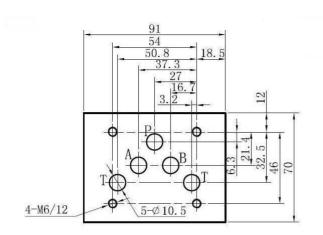
Solenoid valves NG10 Solenoid valve

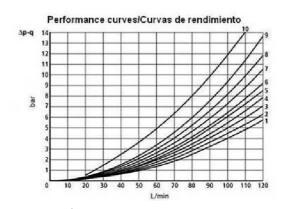
## NG10 Solenoid valve - spool no2

Page: 1/1









Spool /	Flow path/Trayectoria fluj						
Corredera	P-A	P-B	A-T	B-T			
1	1	1	4	4			
2	3	3	6	7			
3	1	1	6	7			
6	1	1	3	3			
3A		1	6	-			
41A	3	3	5.1				
51A	3	3	4	5			

Electric Connectors with LED

4 Screw Set Included M6 x 40

Part nº	Size	Voltage (V)	Max. flow (I/min)	Max. Press. (bar)	f (Hz)	Ø nucleus
KVNG10-2-12CC H	NG-10	12 VDC	120	315		31
KVNG10-2-24CC H	NG-10	24 VDC	120	315		31
KVNG10-2-110CA H	NG-10	110 VAC	120	315	50	31
KVNG10-2-220CA H	NG-10	220 VAC	120	315	50	31

\*\*\* Review attached PDF\*\*\*

KVNG10-2-12CC H, KVNG10-2-24CC H, KVNG10-2-110CA H, KVNG10-2-220CA H --> Batch number: 746-....